

Inverter Compact Floor MFZ-KA Series



- Quietest Floor Console in NZ*
- Slim Line and Compact Design
- Anti-Allergy Enzyme & Catechin Filters
- Top and Bottom Air Vents
- Optional 7 Day Timer

You want to feel the warmth, not hear it.



*MFZ-KA25VA at Low Fan Speed and Maximum Output, as at 1st March 2006 in the 2.5kW Cooling Range.

Quietly Superior



COMPACT FLOOR CONSOLE MFZ-KA Series

Thermostatically controlled upper and lower air outlets Whisper Quiet and Energy Efficient

The new range is specifically designed to discreetly sit at floor level or be recessed* into the wall and could replace traditional floor mounted heating appliances such as night-store heaters. The slim-line range features independently controllable upper and lower air outlets ensuring optimum air distribution to guarantee warm feet! A comprehensive deodorising and air purifying filter system will ensure healthier and cleaner air. All this is packed in a compact floor design with the whisper quiet performance that you have come to expect from Mitsubishi Electric.



Dimensions (H x W x D): 600 x 700 x 200mm


* Note: A PAR-21MAA Corded Remote Pack is required when recessing the Floor Console.



MFZ-KA25VA (MFZ-KA25VA + SUZ-KA25VA) Cooling Capacity: 2.5 (0.9~3.4) kW Heating Capacity: 3.4 (0.9~5.1) kW

MFZ-KA35VA (MFZ-KA35VA + SUZ-KA35VA) Cooling Capacity: 3.5 (0.9~3.9) kW Heating Capacity: 4.0 (0.9~6.2) kW

MFZ-KA50VA (MFZ-KA50VA + SUZ-KA50VA) Cooling Capacity: 4.8 (0.9~5.4) kW Heating Capacity: 6.0 (0.9~7.9) kW







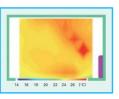




Maximum Heat Output, **Optimum Air Distribution**

Perfect room temperatures at any time are realised through dual top and bottom air flow with thermostatically controlled vanes to eliminate cool drafts whilst heating. Mitsubishi Electric Inverter Control (unlike other brands) will allow maximum rated heat output indefinitely

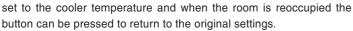
without the requirement to return to the nominal rated output. Optimum comfort conditions are guaranteed in the shortest period of time. This is vital when outdoor temperatures drop below freezing point or when the unit is first turned on.





i-save Mode

With this function, you can save the settings such as temperature, fan speed, and air flow direction for both cooling and heating operation. This function can be used to quickly return to your preferred settings. The 'i-save' operation can be used as an energy saving function. ie: If the stored 'i-save' settings are 2-3°C Cooler than the normal temperature setting when the operation is activated the room will be



Guaranteed heating performance down to minus 15 degrees*.

Not all heat pumps perform when they are needed most. Our range is guaranteed to effectively provide heating on those cold nights or mornings when you really need it. * MFZ-KA25/35VA, all others -10°C

Optional: Instant comfort at your fingertips

The optional wired remote controller (PAR-21MAA*) has a weekly timer function enabling 8 separate pattern settings throughout a single day. An optional "Centralised ON/OFF Controller (MAC-821SC-E*)" can also be incorporated to regulate all connected rooms in your home (and enabling ON/OFF selection and operation status confirmation from one single controller).



1,74

Cleaner and Healthier Air

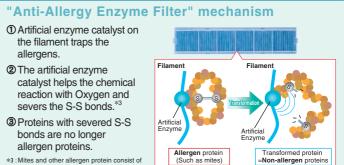
The combination of Catechin + Anti-Allergy Enzyme Filters ensure effective deodorisation, active filtering and the dramatic reduction of common allergens and bacteria. This is the key to cleaner and healthier air.

Elevating the pursuit of health-conscious air to unequalled heights. In addition to the "Catechin Filter" with deodorising effect, the "Anti-

Allergy Enzyme Filter" traps dust mites and their droppings, pollen and other allergens on the filter filament, then decomposes them with artificial enzymes.*2 What's more, a sterilising agent combats bacterial and viral effects, all in all supporting a cleaner and healthier air supply.



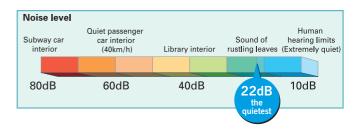
*2 : Confirmed by the Japan Spinners Inspecting Foundation. Test numbers 007715-1, 007715-2. / Confirmed by Shinshu University.



*3 : Mites and other allergen protein consist of sulphur atoms (S) that have bonded together.

Whisper Quiet Operation


Mitsubishi Electric have a long standing reputation for offering some of the guietest models in the industry. The MFZ-KA range is no exception. At only 22 dB(A) in Low Fan Speed and capable of maximum output, the MFZ-KA25 is the quietest Compact Floor Heat Pump in New Zealand. You want to feel the warmth, not hear it!



Trouble-Free Installation and Maintenance

To install the indoor unit, position with our original installation plate, then set the unit in place. Easy levelling work prevents any harm to wall surfaces. Generous pipe length, up to 30 metres*4, eliminates worries about outdoor unit distance. Loaded with automatic diagnosis

function, trouble log recall mode and other sophisticated aids. troubleshooting is immediate though problems are rare.



PAR-21MAA

Controllers:

Optional: PAR-21MAA 7 Day Timer

Wake up or come home to optimal temperatures whilst conserving energy!

The controller allows your system to be programmed to maintain optimal temperature levels during the standard times when you are likely to be in the room. In the periods where you are unlikely to be there (such as during work hours or sleep time), the temperature can be set back to a minimum holding temperature instead of turning the system completely off.

Turning a system on and off typically uses the most energy because the system has to heat a room starting from a very low temperature. By maintaining a minimum holding temperature Mitsubishi Electric inverter technology saves you energy as the temperature only needs to be raised by a couple of degrees.

Most air conditioning systems come with a 24 hour remote controller. This means that you can only set the system up to automatically turn on and then off within a 24 hour period. This needs to be manually reactivated each time. The new Mitsubishi Electric 7 day timer allows you to program up to 8 separate Start/Stop patterns per day over a 7 day period. For example.

Operation Control Function

to saving energy.

Limiting the set temperature range

- Between 10pm till 6am set temperature to 18°C
- Between 6am and 9am set temperature to 21°C
- Between 9am and 5.30pm set temperature to18°C
- Between 5.30pm and 10pm set temperature to 21°C
 Between 10pm and 6am set temperature to 18°C

Industry First! Multi-language Display

You can choose from 8 different languages

Optional: MAC-821SC-E (Centralised ON/OFF Controller)

An optional Centralised ON/OFF Controller (MAC-821SC-E*) can also be incorporated to regulate all connected units in your home (and enabling ON/OFF selection and operation status confirmation from one single controller).

Optional: G-50 Controller (With Web Server Functions)

Mitsubishi Electric can also offer you a control system to control your Air Conditioning from your local PC. The G-50 or GB-50 gives you simple Computer control from your local Internet Explorer.

Specifications:

MFZ-KA VA Inverter Compact Floor Console Heat Pump Model (R410A)

			Compact Floor Console		
TYPE			Inverter		
			Heat Pump		
MC	DEL NAM	ЛЕ	MFZ-KA25VA	MFZ-KA35VA	MFZ-KA50VA
	INDOOR UNIT		MFZ-KA25VA	MFZ-KA35VA	MFZ-KA50VA
OU	OUTDOOR UNIT		SUZ-KA25VA	SUZ-KA35VA	SUZ-KA50VA
	Capacity	[kW]	2.5	3.5	4.8
		Min-Max [kW]	0.9 - 3.4	0.9 - 3.9	0.9 - 5.4
	Input	[kW]	0.58	1.09	1.55
COOL		Min-Max [kW]	0.19 - 0.94	0.19 - 1.25	0.19 - 1.98
	EER (COP)		4.31	3.21	3.1
		Star Rating	6.0	4.5	4.5
COOL	Sound Level	In (Lo-SH*) [dB(A)]	22 / 27 / 32 / 37	23 / 28 / 33 / 38	32 / 35 / 39 / 43
		Out [dB(A)]	46	47	53
	Rated Cu	rent (In/Out) [A]	2.83	5.0	7.0
		Max Current [A]	6.4	9.4	16.2
	Air Volume	In (Lo-SH*) [L/s]	80 - 145	83 - 152	118 - 178
		Out [L/s]	571	557	817
	Capacity	[kW]	3.4	4.0	6.0
		Min-Max [kW]	0.9 - 5.1	0.9 - 6.2	0.9 - 7.9
	Input [kW]		0.835	1.10	1.86
		Min-Max [kW]	0.19 - 1.91	0.19 - 2.24	0.19 - 2.81
	COP		4.07	3.64	3.23
LIFAT		Star Rating	6.0	5.0	4.0
HEAT	Sound Level	In (Lo-SH*) [dB(A)]	22 / 27 / 32 / 37	25 / 28 / 33 / 38	32 / 35 / 39 / 44
		Out [dB(A)]	46	48	55
	Rated Cu	rent (In/Out) [A]	4.0	5.0	8.5
		Max Current [A]	6.4	9.4	16.2
	Air	In (Lo-SH*) [L/s]	83 - 152	87 - 158	123 - 197
	Volume	Out [L/s]	539	557	817
INDOOR	Dimensions (HxWxD) [mm]		600 x 700 x 200	600 x 700 x 200	600 x 700 x 200
	Weight [kg]		14	14	14
OUTDOOR	Dimensions (HxWxD) [mm]		550 x 800 x 285	550 x 800 x 285	850 x 840 x 330
	Weight [kg]		33	37	53
	Sound Level [dB(A)]		46	48	55
EXT. PIPE	Diameter (Liquid/Gas) [mm]		6.35 / 9.52	6.35 / 9.52	6.35 / 12.7
	Max. Length/Height † [m]		20 / 12	20 / 12	30 / 15
	Chargeless [m]		7	7	7
OPERATION	Cooling [°C]		-10 / +46	-10 / +46	-10 / +43
RANGE Outdoor	Heating [°C]		-15 / +24	-15 / +24	-10 / +24





The new clear and recise display is easy to inderstand for any user.

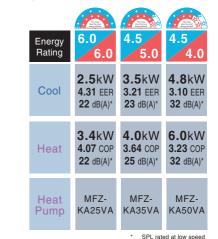
Res Bas Room Bras

Web Screen Views

Operation locking Preventing the random modification of setting. Two lock functions are available: Air conditioning operation within a limited temperature range. The setting of the upper and lower limit temperature is possible. This prevents excessive cooling and heating leading 1. Lock all buttons. 2. Lock all buttons other than ON/OFF button. Note: The PAR-21MAA and MAC-821SC-E both ----------require the MAC-397IE-E adaptor MAC-821SC-E



Energy Ratings & Sound Levels



5 Year Warranty

Mitsubishi Electric Air Conditioners / Heat Pumps come with a full 5 year parts, labour and compressor warranty.

Note:
1. Rating Conditions (AS/NZS 3823)
Cooling — Indoor: 27°C DB, 19°C WB Outdoor: 35°C DB
Heating — Indoor: 20°C DB Outdoor: 7°C DB, 6°C WB
Refrigerant piping length (one way): 5 m
Guaranteed operating range: see specifications table
3. Dry function will not work when the room temperature is below 13°C

Power Supply: All 230V, Single Phase, 50 Hz.

*Sound Level: Low / Medium / High / Super High. (SH = Super High).

Colour: Heat pump units shown may not be colour accurate, please ensure you view an actual unit for colour matching.

 † Maximum length is inclusive of height differential. i.e. (30/15) means the pipe can be 15m high and 15m across for a total length of 30m.



AUCKI AND Unit 1, 4 Walls Road

PO Box 12-726, Penrose Phone (09) 526 9347, Fax (09) 526 9369

WELLINGTON (HEAD OFFICE)

1 Parliament Street PO Box 30-772, Lower Hutt Phone (04) 560 9147, Fax (04) 560 9133

Distributed by B

CHRISTCHURCH Suite 2, Level 1, 37 Mandeville Street PO Box 1604, Christchurch Phone (03) 341 2837, Fax (03) 341 2838

www.bdt.co.nz / 0800 QUIET AIRCON

New publication effective March 2007. Specifications subject to change without notice.